

Ohio unwinding of the Medicaid continuous enrollment provision

January 30, 2024



VISION

Ohio is a model of health, well-being and economic vitality

MISSION

To advance evidence-informed policies that improve health, achieve equity, and lead to sustainable healthcare spending in Ohio.



Core funders











THE
GEORGE
GUND
FOUNDATION



















THANK YOU

to the organizations that have generously supported HPIO's 2024 educational event series

















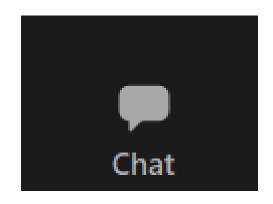
Bronze series sponsors








Participating in Zoom







Download slides and resources from today's webinar on the HPIO events page at

http://bit.ly/HPIOevents

Agenda

- Overview of Ohio unwinding of the Medicaid continuous enrollment provision
- Updates from ODM on Medicaid redetermination
- Counties perspective on unwinding from Ohio Job and Family Services Directors' Association (OJFSDA)

Ohio Medicaid enrollment and spending

Enrollment

- 3.55 million people on Medicaid, as of Jan. 3023
- Medicaid enrollment increased by 30% during COVID

Spending

- Ohio spent about \$35 billion on Medicaid in SFY 2022, which is 39% of the state's spending
- Federal government reimbursed the state for 73% of that spending
- Federal government reimburses states for Medicaid through a payment arrangement called FMAP

Medicaid eligibility

First steps

Must:

 \rightarrow Be an Ohio resident



→ Have a social security number (or have applied for one)



→ **Be a U.S. citizen** (or meet requirements for non-U.S. citizen)

Who is eligible?

- Children ages 18 and younger in households with incomes up to 211% Federal Poverty Level (FPL) with no insurance and up to 161% FPL with non-Medicaid health coverage
- **Parents** or related caregivers in households with incomes up to 90% FPL and one or more children younger than 18 in the household
- **Pregnant women** with incomes up to 205% FPL

Adults ages 19 to 64 who have incomes less than 138% FPL

Older Ohioans and those who are blind or disabled with lower incomes

Categories

Covered Families and Children (CFC)

Group VIII

Aged, Blind and Disabled (ABD)

Note: This graphic highlights the major categories of Medicaid eligibility in Ohio and is not comprehensive. See the appendix for a more detailed explanation of all eligibility categories for Ohio Medicaid. People in need of Medicaid should apply at benefits.ohio.gov.

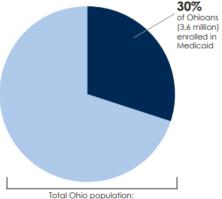


Ohio Medicaid Basics 2023

The Medicaid program is a partnership between the federal and state governments that pays for healthcare services for approximately 3.55 million Ohioans with low incomes, as displayed in figure 1. This includes more than 1.33 million children. In state fiscal year (SFY) 2022, federal and state expenditures on Medicaid accounted for about 39% of Ohio's spending. The Ohio Department of Medicaid (ODM) is the state agency charged with managing the Medicaid program in Ohio.

The federal government finances a significant portion of state Medicaid programs. States are required to provide coverage for certain federally-defined eligibility groups and services. States also can receive federal funding for optional groups and services, such as extended postpartum coverage up to one year after childbirth. The federal government can grant flexibility to states and even waive certain requirements if the statutory goals of the program are met. The details of who is covered and what services are covered by Medicaid are defined through a combination of federal and state statutes, rules and administrative decisions, such as state plan amendments.

Figure 1. Estimated percent of Ohioans enrolled in Medicaid, January 2023



11.7 million

Sources: HPIO analysis of Ohio Department of Medicaid
Demographic and Expenditure dashboard (Accessed

on Feb.15, 2023) and U.S. Census Bureau, American

Community Survey

Ohio Medicaid provides healthcare coverage for about 3.55 million Ohioans with low incomes, most

Key findings for policymakers

> with low incomes, most of whom are children, older adults, people with disabilities and low-income adults who could not otherwise afford private or employer-sponsored health insurance.

- 2 Medicaid represents
 a significant share of
 government spending
 in Ohio. In state fiscal
 year 2022, Medicaid
 expenditures from state
 and federal funding sources
 accounted for about 39% of
- Ohio's spending. The Ohio Department of Medicaid is in the process of implementing several largescale program changes in 2023. This includes the expansion of postpartum coverage to 12 months and the end of federal continuous coverage requirements, as well as programmatic updates aimed at streamlining administrative processes, increasing transparency and improving care access and coordination.

Download at https://bit.ly/47VzMEL



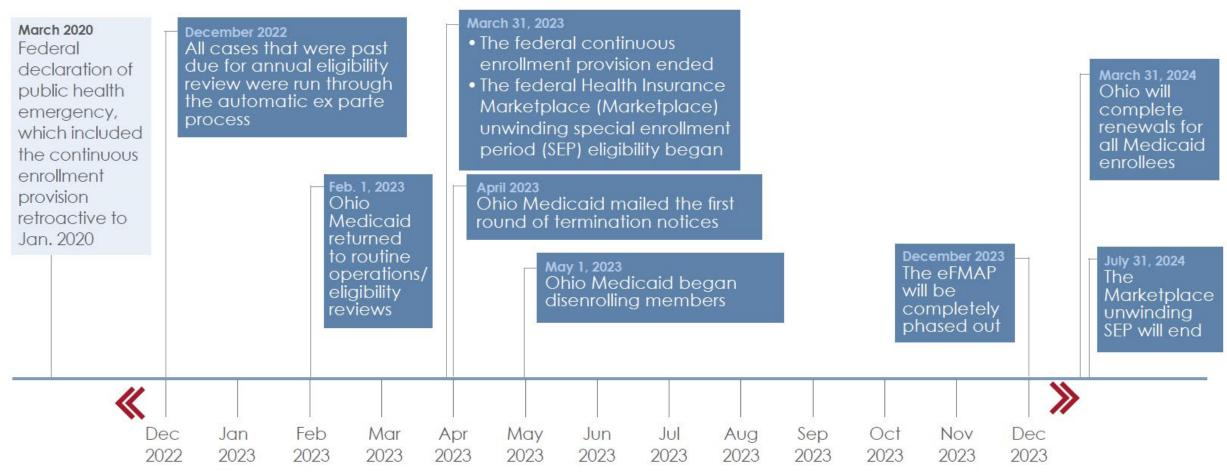
Ohio unwinding of the Medicaid continuous enrollment provision

Edith Nkenganyi, Health Policy Analyst, HPIO

COVID-19 Public Health Emergency (PHE)

- PHE declared in March 2020, retroactive to Jan. 2020 and include the continuous enrollment provision
- 6.2 percentage point increased in FMAP for states implementing the continuous enrollment provision
- All states received the enhanced FMAP

Ohio Medicaid continuous enrollment provision unwinding timeline

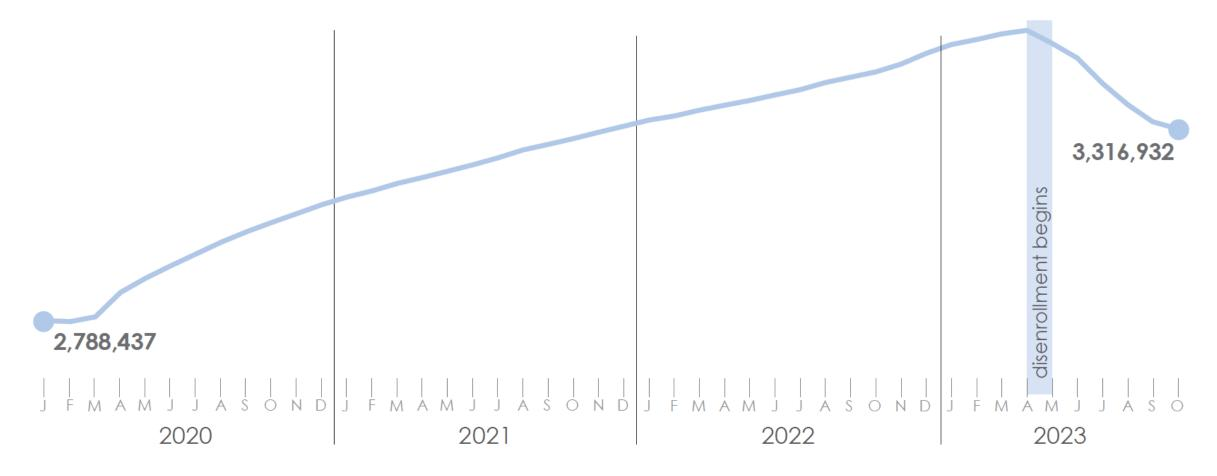


Note: For information about unwinding timelines in other states, visit the state timelines for initiating unwinding-related renewals.

Source: HPIO, "Ohio Medicaid Basics Update: Unwinding of the Medicaid Continuous Enrollment Provision." Data from unwinding update, Ohio Department of Medicaid (March 18, 2023) and "Navigating the Medicaid Unwinding Period: Ensuring Consumers Stay Covered," Centers for Medicare and Medicaid Services (May 24, 2023)

Ohio Medicaid Enrollment trends

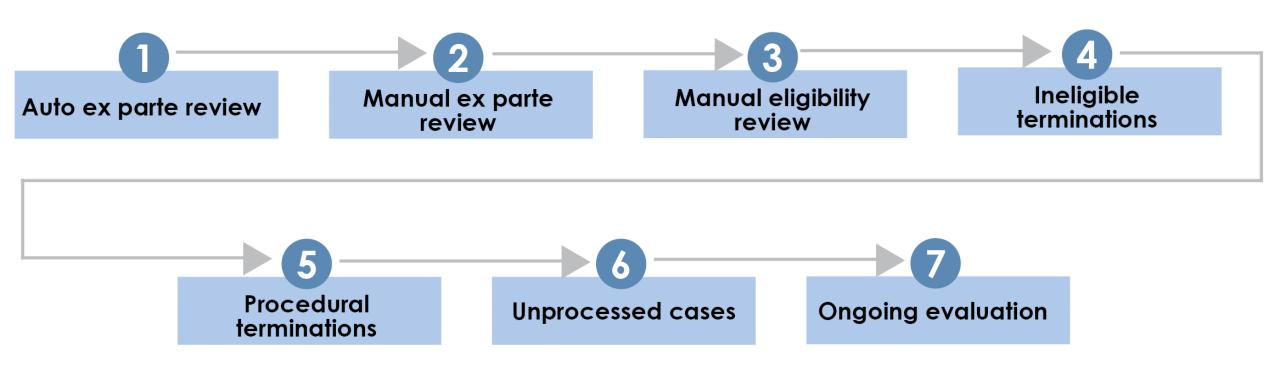
January 2020-October 2023



Note: ODM caseload reports update each month to reflect retroactive and back-dated eligibility.

Source: HPIO, "Ohio Medicaid Basics Update: Unwinding of the Medicaid Continuous Enrollment Provision." Data from Ohio Department of Medicaid Caseload Reports

Unwinding-related Medicaid eligibility determination steps



Unwinding-related Medicaid eligibility determination steps

0

Auto ex parte review

ODM attempts an automated renewal two months before member renewal due date

2

Manual ex parte review

PCG conducts
analysis of those who
cannot be renewed
through auto ex parte
and CDJFS renew
those found eligible

3

Manual eligibility review

Renewal package
sent to those who
are likely eligible or
likely ineligible and
CDJS use information
received to
determine eligibility

4

Ineligible terminations

Those who are not found eligible based on information in renewal package are terminated

Unwinding-related Medicaid eligibility determination steps

5

Procedural terminations

Those who do not return renewal package on time are procedurally terminated

6

Unprocessed cases

Initiated but not completed cases are rolled over to next month

7

Ongoing evaluation

ODM submits monthly reports to CMS on renewals, disenrollments and pending renewals

Procedural disenrollment

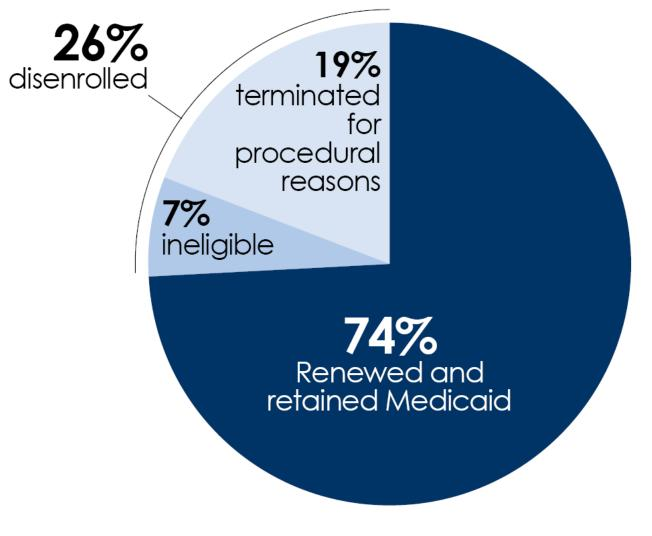
- CMS provided flexibilities and strategies on reducing procedural terminations
- In August, CMS alerts some states they were improperly disenrolling some people
- Ohio is utilizing many of the strategies provided by CMS

3 Key findings for policymakers

- 1. Three out of four Ohio Medicaid enrollees with completed renewals have kept their coverage
- 2. Ohio Medicaid enrollment dropped by 259,670 enrollees since March 2023
- 3. As of Jan. 16, more than 15 million people nationally have been disenrolled from Medicaid

Ohio Medicaid renewals and terminations

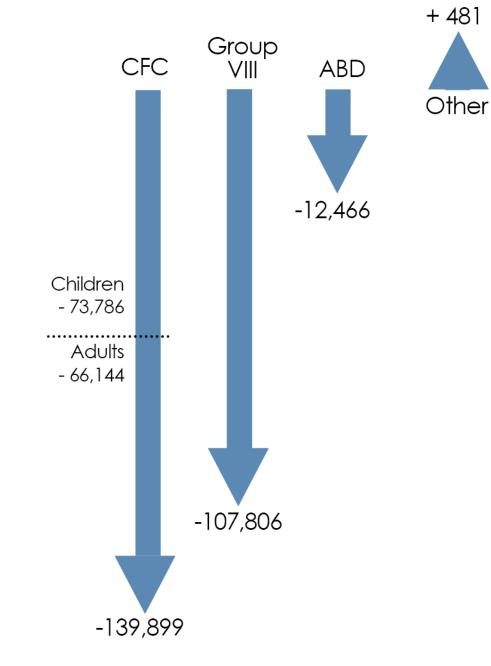
April through October 2023



(1,973,285 total completed renewals)

Source: HPIO, "Ohio Medicaid Basics Update: Unwinding of the Medicaid Continuous Enrollment Provision." Data from HPIO analysis of Ohio Department of Medicaid monthly unwinding reports to CMS.

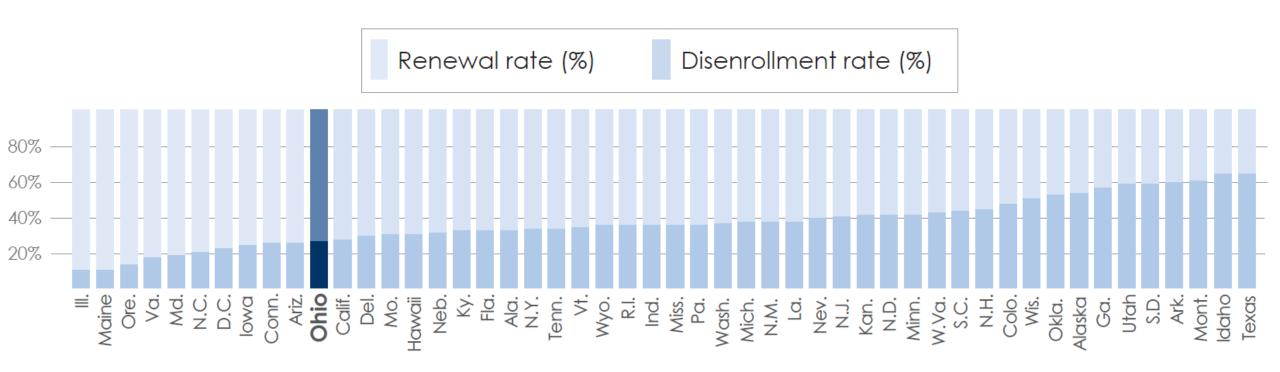
Ohio Medicaid groups change in enrollment



Source: HPIO, "Ohio Medicaid Basics Update: Unwinding of the Medicaid Continuous Enrollment Provision." Data from Ohio Department of Medicaid Demographic and Expenditure Dashboard

Estimated rate of disenrollment and renewal

by state, as of Nov. 21, 2023



Source: Unwinding data reporting and the start date of disenrollment differ by states. Data for Massachusetts is not available, and Hawaii paused disenrollment in September through the end of 2023.

Source: HPIO, "Ohio Medicaid Basics Update: Unwinding of the Medicaid Continuous Enrollment Provision." Data from Kaiser Family Foundation Medicaid Enrollment and Unwinding Tracker.

Looking forward: Navigator program

- The Marketplace Special Enrollment Period is open until the end of July
- The federal government increased funding for the Navigator Program

•

 Ohio navigators, led by the Ohio Association of Foodbanks, are helping individuals explore health insurance options

Summary

- Most people in Ohio are retaining their Medicaid Coverage
- More than 15 million people nationally have been disenrolled from Medicaid as of January 16, 2024
- Ohio has the eleventh lowest rate of disenrollment across 50 states and the District of Columbia (D.C.)

Additional resources

- Medicaid Enrollment and Unwinding Tracker, KFF. Provides monthly data on unwinding such as enrollment, renewals & disenrollments.
- Resuming Routine Medicaid Eligibility Operations, ODM. Provides information about Ohio Medicaid unwinding process and progress.

Questions?



CONTACT INFORMATION

Édith Nkenganyi
Health Policy Analyst
enkenganyi@hpio.net

www.hpio.net

Patrick Beatty Deputy Director – Chief Policy Officer Ohio Department of Medicaid

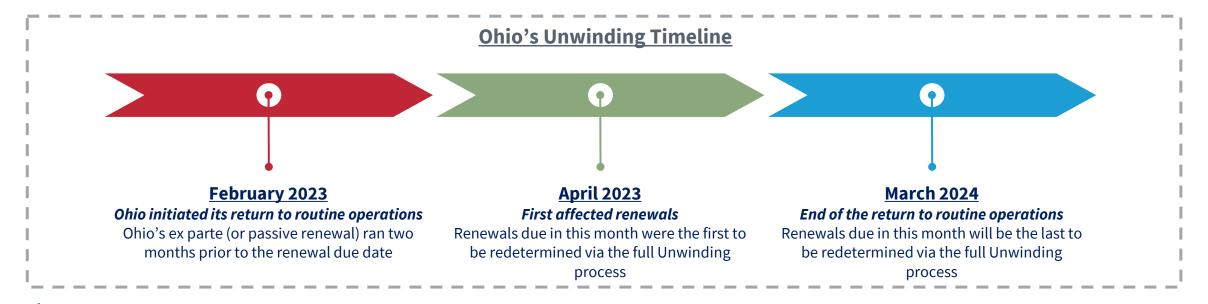
Ohio Unwinding Updates

January 30, 2024



Ohio's Preparations for Unwinding

- April 2023 was the first month that states were permitted to begin routine Medicaid eligibility
 determinations. Ohio chose this earlier timeline and officially kicked off its Unwinding process in February
 2023
- CMS ordered some states to pause terminations due to paperwork concerns (procedural terminations)
- Ohio maintained federal compliance and did not have to pause terminations
- Due to these factors, Ohio has processed more cases than comparable peer states (~2.5M)





Ohio's Actions to Prevent Erroneous Terminations

- ODM used every tool available to prevent improper termination of children from Medicaid.
 Ohio and its partners worked diligently to prepare for Unwinding including significant efforts to develop and/or enhance automations and systems
- Ohio took proactive measures to reenroll eligible children that disenrolled even before CMS's request to conduct ex parte renewals at the individual level
- As a result of Ohio's early change, the proportion of children enrolled in Medicaid and CHIP in Ohio has grown since the beginning of the Unwinding period. In March 2023, children represented 38.4% of Medicaid and CHIP caseload in Ohio. As of December 2023, children represent 39.2% of Medicaid and CHIP caseload in Ohio

Communications

- Continued **outreach** to Medicaid members
- Unwinding webpage with information and resources
- Engaged community partners to spread key messages
- **ProComm**: state automated SMS that updates member addresses in Ohio Benefits
- IVR: automated call system that makes reminder calls to Medicaid members
- MCO and CMA outreach via **two-way** file exchange

Automation / System Improvements

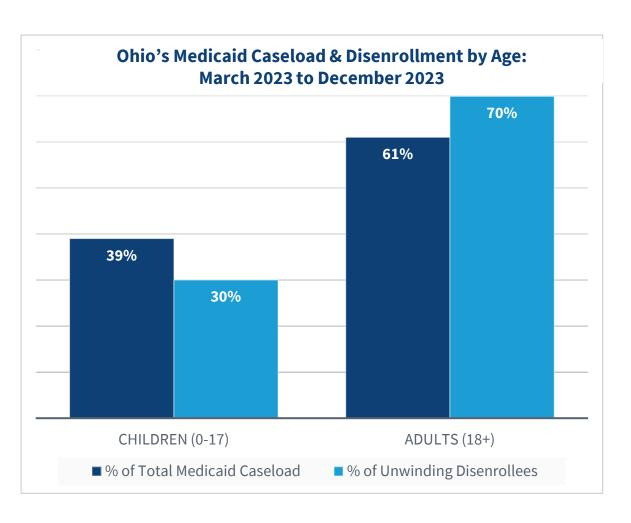
- System improvements to **streamline Ohio Benefits** (Ohio's E&E system)
- Enhancements to individual ex parte process
- PCG IEVS: third-party data vendor system that analyzes and sorts fallout cases
- Renewal Received Bot: prevents improper termination even if the renewal packet is not sent back
- Address Bot: updates addresses in Ohio Benefits

1902(e)(14)(A) Waivers

- Renew Medicaid eligibility based on financial findings from the SNAP program
- Renew Medicaid eligibility for individuals with no income and no data returned on an
 ex parte basis (\$0 income strategy)*
- Renew Medicaid for individuals for whom information from the Asset Verification System (AVS) is not returned
- Permit managed care plans to assist enrollees to complete and submit Medicaid renewal forms
- Use managed care plans and all available outreach modalities (phone call, email, text) to contact enrollees when renewal forms are mailed
- Reinstate during 90 Day Reconsideration period



Ohio's Medicaid Landscape



- Children represented 39% of Medicaid and CHIP caseload in Ohio, but they only represented 30% of net disenrollments over that time
- Of the decline in Ohio's Medicaid and CHIP caseload since April 2023, 70% have been adults
- Ohio has disenrolled Medicaid enrollees, including children, at a lesser rate than comparable states like PA, IN, and WI



Ohio's Medicaid Landscape



Ohio has the seventh largest Medicaid enrollment in the nation



Ohio has processed more renewal cases than all but 4 states States that process more cases will have a larger number of disenrolled individuals



Ohio's child enrollment decline is only 6%

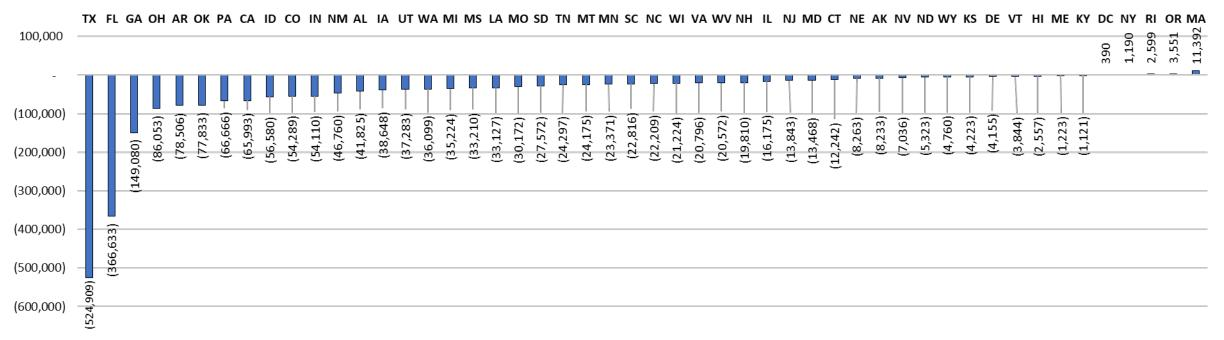


Ohio is average in child enrollment decline and is not an outlier



Enrollment: The 5 states with the largest absolute declines in child enrollment account for more than 1.2 million (or 54.1%) of the total decrease nationally

Absolute Change (#) in Child Enrollment by State, March 2023 to September 2023



- Multiple state-specific factors, including distribution and prioritization of renewals, pauses in procedural disenrollments, state-adopted mitigation strategies, use of section 1902(e)(14)(A) waivers, and states' eligibility and enrollment policies and procedures may influence a state's renewal outcomes.
- States have flexibility in how to distribute Medicaid and CHIP renewals during their unwinding period; nearly half of states (22) elected to prioritize renewals for some or all individuals identified by the state as likely ineligible for Medicaid and/or CHIP.

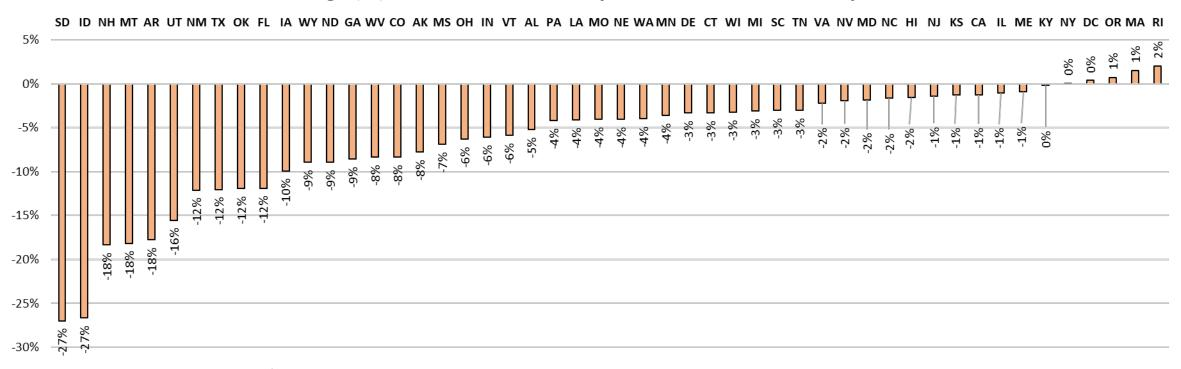


Source: Medicaid and CHIP Eligibility and Enrollment Performance Indicator Data, preliminary data submitted November 2023, with data through September 2023.

Notes: Multiple factors, including state-adopted mitigations and other strategies may influence renewal outcomes and reporting in a state. Please see Appendix: Context and Data Notes for more information. This analysis includes preliminary Performance Indicator data from 49 states and the District of Columbia. AZ does not report Medicaid adult and child breakouts and is excluded from this analysis. Child enrollment refers to enrollment in child-specific eligibility groups or CHIP as submitted to the PI dataset.

The percent change in total child enrollment varies significantly by state, with some states reaching a 27% decrease

Percent Change (%) in Child Enrollment by State, March 2023 to September 2023



Source: Medicaid and CHIP Eligibility and Enrollment Performance Indicator Data, preliminary data submitted November 2023, with data through September 2023.

Notes: Multiple factors, including state-adopted mitigations and other strategies may influence renewal outcomes and reporting in a state. Please see Appendix: Context and Data Notes for more information. This analysis includes preliminary Performance Indicator data from 49 states and the District of Columbia. AZ does not report Medicaid adult and child breakouts and is excluded from this analysis. Child enrollment refers to enrollment in child-specific eligibility groups or CHIP as submitted to the PI dataset. The percent change in child enrollment is correlated with the percent of unwinding-related renewals a state has completed. Many of the states with large percent decreases in child enrollment have completed a substantial portion of these renewals.



STATS TO DATE FOR UNWINDING OVERALL

Table X: CMS Unwinding Metric 5 Reporting Summary by Month

		Apr 2023		May 2023		Jun 2023		Jul 2023		Aug 2023		Sept 2023		Oct 2023		Nov 2023		Dec 2023	
Classification	Short Description	n	%	n	%	n	%	n	%	n	%	n	%	n	%	n	%	n	%
CMS_5A1	Renewed passively	104,872	37%	121,124	38%	115,986	36%	128,489	40%	133,566	45%	138,895	47%	139,747	47%	138,561	48%	163,566	58%
CMS_5A2	Renewed manually	104,965	37%	110,662	35%	100,097	31%	88,212	28%	59,591	20%	55,765	19%	56,424	19%	73,068	25%	43,107	15%
CMS_5B	Terminated - Ineligible	21,284	8%	23,064	7%	18,990	6%	17,383	5%	16,972	6%	16,297	5%	18,585	6%	14,403	5%	14,096	5%
CMS_5C	Terminated - Procedural	46,707	16%	49,367	16%	55,666	17%	61,123	19%	59,378	20%	57,292	19%	52,782	18%	33,151	11%	32,967	12%
CMS_5D	Redetermination Pending	5,609	2%	11,814	4%	27,574	9%	24,861	8%	24,071	8%	29,278	10%	30,620	10%	29,868	10%	29,958	11%
Total Reported		283,437	100%	316,031	100%	318,313	100%	320,068	100%	293,578	100%	297,527	100%	298,158	100%	289,051	100%	283,694	100%
Not Donostod		701		740		E40		900		F26		402		604		674		EOO	
Not Reported		721		740		540		800		526		493		694		674		508	
Total Cohort		284,158		316,771		318,853		320,868		294,104		298,020		298,852		289,725		284,202	

Notes:

- 1. n = unique number of Medicaid recipients
- 2. Total Cohort = number of recipients due during relevant month; reported as Metric 4 two months prior
- 3. Not Reported = recipients discontinued but not for a procedural or eligibility-based reason; mostly requested discontinuances (not reported at CMS's request) or LTC-specific reasons (not a reasonable match to available categories; "Other" on SCHIP)
- 4. Due to a CMS-requested methodology change in early July to include all recipients due each month and the complexity of accurately identifying redetermination outcomes as of historical dates, April and May 2023 summaries show annual redetermination outcomes as of 7/10/23. Thus, they are not comparable to June 2023 and later month counts, which are as of the end of their respective reporting month.



Questions?

Jim Ashmore Policy Director OJFSDA

Medicaid Unwinding

A COMBINED EFFORT

A Tremendous Partnership

- Ohio Department of Medicaid's support, innovation and strategic thinking
- State Funding Opportunities
- County Engagement Managers
- Bi-Weekly ODM/OJFSDA Leadership Check-Ins (Pain Points and Successes)
- Over 90% Timely Every Month

Finding The Proper Balance

- Case 'Churning'
- New Applicants (Medicaid vs Marketplace)
- Numerous Categories of Medicaid
- Automation

A Few Pain Points

Program Policy Differences

-Eligibility Rules Vary By Program: TANF (OWF), SNAP and Child-Care

-Different Income Guidelines

-Numerous Categories Of Medicaid

Various Medicaid Standards

MEDICAID STANDARDS HELP SHEET

Med HH Size	Ribicoff Kids 44%	MAGI Adult (Aid Code)	Parents/ Caretaker Relatives 90%	MAGI Adult (Aid Code) & QMB 100%	MAGI Child (Aid Code)	SLMB	MAGI Adult (Aid Code) 133%	Ql-1 135%	MAGI Child (Aid Code) 141%	MBIWD Premium Calc. & SRS 150%	MAGI Child (Aid Code) & CHIP 1**	TMA 2nd Six Months	Pregnant Women & QDWI	CHIP 2**	5% of FPL for Family Size*
1	\$535	\$802	\$1,094	\$1,215	\$1,301	\$1,458	\$1,616	\$1,641	\$1,714	\$1,823	\$1,896	\$2,248	\$2,430	\$2,503	\$61
2	\$724	\$1,085	\$1,479	\$1,644	\$1,759	\$1,972	\$2,186	\$2,219	\$2,318	\$2,465	\$2,564	\$3,040	\$3,287	\$3,386	\$83
3	\$912	\$1,368	\$1,865	\$2,072	\$2,217	\$2,486	\$2,756	\$2,797	\$2,922	\$3,108	\$3,232	\$3,833	\$4,144	\$4,268	\$104
4	\$1,100	\$1,650	\$2,250	\$2,500	\$2,675	\$3,000	\$3,325	\$3,375	\$3,525	\$3,750	\$3,900	\$4,625	\$5,000	\$5,150	\$125
5	\$1,289	\$1,933	\$2,636	\$2,929	\$3,134	\$3,514	\$3,895	\$3,954	\$4,129	\$4,393	\$4,569	\$5,417	\$5,857	\$6,033	\$147
6	\$1,477	\$2,216	\$3,021	\$3,357	\$3,592	\$4,028	\$4,465	\$4,532	\$4,733	\$5,035	\$5,237	\$6,210	\$6,714	\$6,915	\$168
7	\$1,666	\$2,499	\$3,407	\$3,785	\$4,050	\$4,542	\$5,035	\$5,110	\$5,337	\$5,678	\$5,905	\$7,002	\$7,570	\$7,798	\$190
8	\$1,854	\$2,781	\$3,792	\$4,214	\$4,509	\$5,056	\$5,604	\$5,688	\$5,941	\$6,320	\$6,573	\$7,795	\$8,427	\$8,680	\$211
9	\$2,043	\$3,064	\$4,178	\$4,642	\$4,967	\$5,570	\$6,174	\$6,267	\$6,545	\$6,963	\$7,241	\$8,587	\$9,284	\$9,562	\$233
10	\$2,231	\$3,347	\$4,563	\$5,070	\$5,425	\$6,084	\$6,744	\$6,845	\$7,149	\$7,605	\$7,910	\$9,380	\$10,140	\$10,445	\$254
11	\$2,420	\$3,629	\$4,949	\$5,499	\$5,884	\$6,598	\$7,313	\$7,423	\$7,753	\$8,248	\$8,578	\$10,172	\$10,997	\$11,327	\$275
12	\$2,608	\$3,912	\$5,334	\$5,927	\$6,342	\$7,112	\$7,883	\$8,001	\$8,357	\$8,890	\$9,246	\$10,964	\$11,854	\$12,209	\$297

^{*} Use 5% deduction ONLY when comparing income to highest FPL for family size
** Only children who do not have other health insurance (TPL) are eligible for CHIP categories

MEDICAID NEED STD.	1/1/2023	MEDICAID RESOURCE LII	MIT	FACILITY/WAIVER	
Single	\$914	Single	\$2,000	SIL Special Income Level - 300% FBR	\$2,742 (Eff. 1/1/23)
Couple	\$1,371	Couple	\$3,000	PNA NF, ICF/IID	\$50 (to \$115) (Eff. 1/1/16)
				SIMNA Waiver needs allowance	\$1,783 (Eff. 1/1/23)
DEEMING		MPAP RESOURCE LIMIT	1/1/2023	ALMINA Assisted Living Needs allowance	\$914 (Eff. 1/1/23)
Parent to Child	\$457	Single	\$9,090	PRA Protected Resource Amount Min	\$29,724 (Eff. 1/1/23)
1 Parent	\$914	Couple	\$13,630	PRA Protected Resource Amount Max	\$148,620 (Eff. 1/1/23)
2 Parents	\$1,371			MMMNA Maximum	\$3,715.50 (Eff. 1/1/23)
				MMMNA	\$2,465.00 (Eff. 7/1/23)
SSI PMT (FBR)	1/1/2023	MEDICARE PREMIUM		ESA Standard	\$739.50 (Eff. 7/1/23)
Single	\$914	1/1/2023	\$164.90	APPR Avg. Monthly Private Pay Rate	\$7,453 (Eff. 9/1/22)
Couple	\$1,371			Home Equity Limit	\$688,000 (Eff. 1/1/23)
				SUA Standard Utility Allowance	\$724 (Eff. 10/1/2
MEDICARE DEDUCTIBLE	1/1/2023				
Part A	\$1,600			MBIWD Individual Resource Limit	\$14,318 (Eff. 1/1/23)
Part B	\$226			MBIWD 250% FPL	\$3,038 (Eff. 3/1/23)

Bureau of Business Operational Support

Assembly Line Approach

Transactional vs. Transformational

Data Entry vs. Case Management

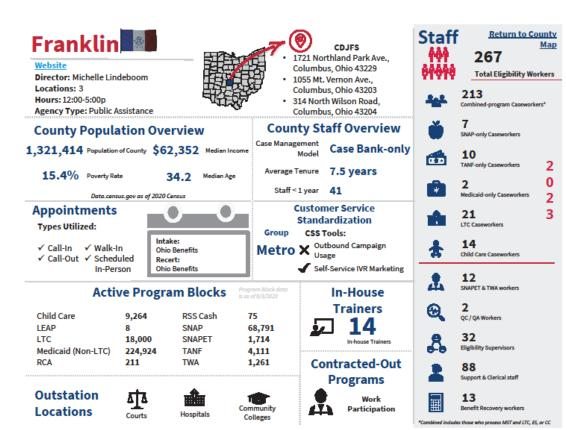
Staff Recruitment and Retention

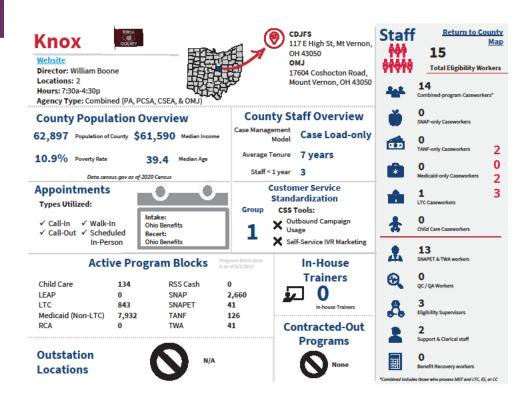
Significant Ramp Up Time For New Staff

Complex Rules Can Lead To Discouragement

The Job Isn't For Everyone

County Profiles





Contact Information

Questions?

Jim Ashmore

OJFSDA Policy Director

(614) 221-3688

jashmore@ojfsda.org

Questions?



Ways to influence policy

- Write letters, emails or make phone calls
- Provide district specific data
- Provide analysis of a bill
- Provide testimony at a legislative hearing
- Provide a one-page fact sheet
- Organize community partners to visit key policymakers
- Invite policymakers to visits your organization or speak at a meeting you host

POLL QUESTIONS



Download slides and resources from today's webinar on the HPIO events page at

http://bit.ly/HPIOevents



Social



@HealthPolicyOH



linkedin.com/healthpolicyohio

Email

- HPIO mailing list (link on our homepage)
- Ohio Health Policy News (healthpolicynews.org)

www.hpio.net

THANK YOU